



2023 Product Catalogue RETAIL



Address: 355 MacDonnell Road, Clontarf Q 4019

Phone: (07) 2103 5805

Email: nathan@traaustralia.com.au

ABN: 98 072 971 923

www.TRAAustralia.com.au



CONTENTS

New Products 2023 - Page 3-8 Seekr Fans by Caframo - Page 9-13 Caravan & RV Steps - Page 14-18 Caravan & RV Ladders - Page 19-22 RV Hatches & Skylights - Page 22-25 External Picnic Tables - Page 26 LED Awning Lights - Page 27-28 TV Brackets & Mounts - Page 29-30 Ventilation Fans - Page 30 Annex Matting - Page 31 Awning End Wall & Screens - Page 32-36 Levelling Ramps - Page 37-39 Grab Handles - Page 39 Accessories & Other - Page 40



www.TRAAustralia.com.au

NEW PRODUCTS BLACK ALUMINIUM STEPS






UPDATED PICTURES TO COME

Black Single Manual Step

Part # TRA-SM545-BLACK

Drop Height to first tread - 150mm
Overall Drop Height - 185mm
Overall Height when closed - 147mm
Step Width - 545mm
Mounting Hole Centres - 528mm
200kg Load Rating
Weight - 5.5kg
Steel & Aluminium Construction
Illuminating step ends



Black Single LED Light Step

Part # TRA-SM545LED-BLACK

Ribbed anti-slip tread

Exactly the same specs as TRA-SM545-BLACK plus Dual Blue 12 volt LED tread lights + single white LED light underneath for ground visibility and safety



Black Double Manual Step

Part # TRA-DM545-BLACK

Drop Height to first tread – 160mm
Drop Height to second tread – 290mm
Overall Drop Height – 320mm
Overall Height when closed – 260mm
Step Width – 545mm
Mounting Hole Centres – 528mm
200kg Load Rating
Weight – 8.5kg
Steel & Aluminium Construction
Illuminating step ends
Ribbed anti-slip tread



Black Double LED Light Step

Part # TRA-DM545LED-BLACK

Exactly the same specs as TRA-DM545-BLACK plus Dual Blue 12 volt LED tread lights + single white LED light underneath for ground visibility and safety.

NEW PRODUCTS 500MM LED BUG LIGHTS





NO SWITCH

BLACK NO SWITCH
Part # TRA-LEDAW500B
WHITE NO SWITCH
Part # TRA-LEDAW500W

White - 36 LEDS
Amber - 36 LEDS
15W Total / 2400 Lumens
ABS Housing with PC Lense
IP67 Waterproof
Built in switch
Measures 500x60x32mm

WITH SWITCH

BLACK WITH SWITCH
Part # TRA-LEDAW500B-SWITCH
WHITE WITH SWITCH
Part # TRA-LEDAW500W-SWITCH

DIMMABLE 287MM LED BUG LIGHT



BLACK
Part # TRA-LEDAW287B-DIM
WHITE
Part # TRA-LEDAW287W-DIM

Same specs as the 287mm LED bug lights.

Operation via touch switch!
Long press (2 seconds) will
change LEDs colour.
A quick press will adjust the
brightness of the colour in use

Brightness levels 30% / 70% / 100%

NEW PRODUCTS

123MM LED BUG LIGHT





TRA

BLACK
Part # TRA-LEDAW123B
WHITE
Part # TRA-LEDAW123W

Australia
12-28 VOLT

12-28 VOLT
White - 12 LEDS
Amber - 12 LEDS
8W Total / 800 Lumens
ABS Housing with PC Lense
IP67 Waterproof
Built in switch
Measures 123x37x70mm

TARP & MATTING CLIPS (4 PACK)

Made from Heavy duty reinforced nylon Size - 83x28x37mm

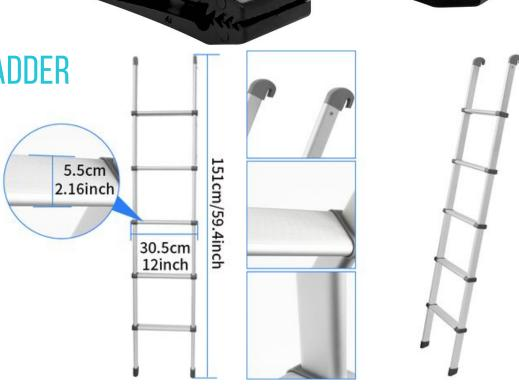
Part # TRA-TMC



5 STEP INTERNAL LADDER

Part # TRA-LS5-BUNK

Size: 1530x307x59mm Weight: 2.60kgs Max load: 150kgs



LED LIGHT GARNISH

12 volt - 36 LEDs Low power consumption Push button switch

Outside measurements 406mm Inside measurements 336mm

Mounting holes centres 380mm squared

Part # TRA-RVM-LEDLIGHT

SUITS RVM & RVE MODELS ONLY

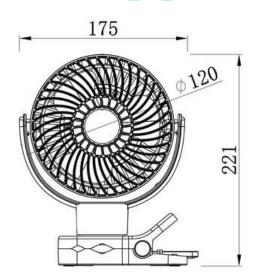


NEW PRODUCTS PORTABLE CAMPING FANS







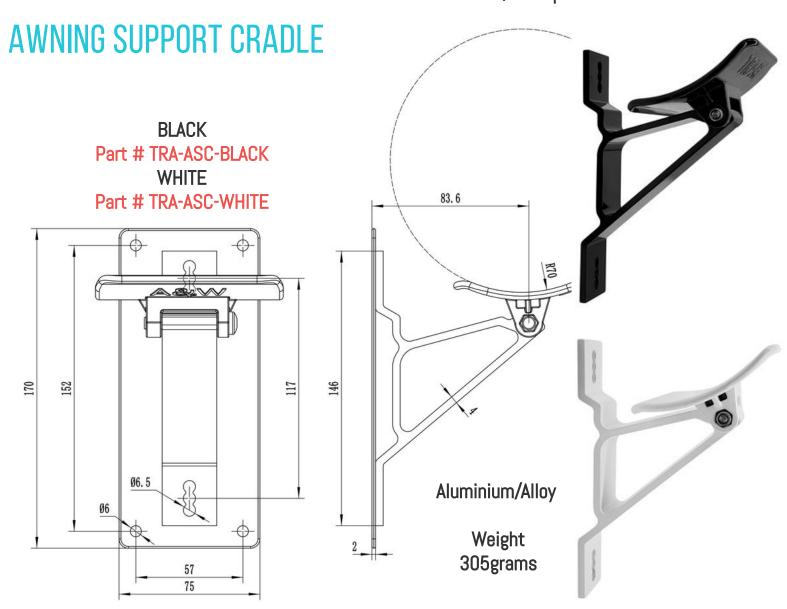




BLACK
Part # TRA-PCF-BLACK
WHITE
Part # TRA-PCF-WHITE

Portable oscillating 4 speed fan with remote control
Warm LED light with 2 brightness settings + timer function
USB powered - Comes with 3m USB cord, 1m USB cord + a dual USB
Cigarette lighter plug

Various mounting options - Magnet base, hanging hook, clip function 5 volt / 2 amps



NEW PRODUCTS HOSE BAG SET





RV Hose & Cord Bags - Set of 3

Part # TRA-HB-3

40cm Bag diameter Convenient carry handle Draw string centre Breathable top mesh 3 bags per set with tag - Water - Sullage - Lead -

AUSTRALIAN MAPS UV RATED DIGITABLE VINYL

All stickers are printed on UV rated digital vinyl Measurements - 46cm wide x 38cm high

Yellow Part # TRA-MAP1



Multi Coloured Part # TRA-MAP2



Green Part # TRA-MAP3



PORCH/TUNNEL BOOT LIGHTS

12 VOLT

PORCH/TUNNEL BOOT LIGHT WITH SWITCH

Part # TRA-TBLS-BLACK
Part # TRA-TBLS-WHITE

12 Volt

15.1cm x 8.7cm

18 Individual LEDs

Clear lens with white LED 4200k

Power draw - 0.36amp

220lm

IP64 weather resistant





WATERPROOF SPEAKERS

LOW PROFILE



6.5 INCH WATERPROOF LOW-PROFILE SPEAKER (PAIR)

Part # TRA-WPS-BLACK
Part # TRA-WPS-WHITE

Injection cone with rubber edge
Moulded ABS Plactic
Max power 60 watt per speaker
Outer diameter is 186mm and overall speaker depth is 40mm
Cut out dimension is 135mm with a mounting depth of 23.5mm

WATERPROOF SPEAKERS

WITH LED LIGHTS



6.5 INCH LED WATERPROOF LOW-PROFILE SPEAKER (PAIR)

Part # TRA-WPSLED-BLACK
Part # TRA-WPSLED-WHITE

Injection cone with rubber edge LED LIGHTS

Moulded ABS Plactic

Max power 60 watt per speaker

Outer diameter is 186mm and overall speaker depth is 40mm Cut out dimension is 135mm with a mounting depth of 23.5mm

SHOWER ROOF HATCH TO SUIT 280X280MM CUT OUT

SHOWER HATCH WITH LED LIGHTS

Part # TRA-SRV280LED

Reverse airflow, 2 speeds in, 3 speeds out 12 Volt - 750RPM Fits 280x280 cut out Suits roof thickness 50-80mm Lid sits 100mm above roof level Motor 14W/1.2Amps LED Light 8W/0.8Amps Manual Lift Tinted Lid



















Sirocco II - White

Part # TRA-7010CA-WBX

12/24 Volt Auto-sensing capability

Three Speeds

Four preset timer settings (3/6/9 or 12 hours)

Complete 360° directional airflow

Ultra quiet long-life motor with low power draw

Made in Canada / 2 Year Warranty

RMC & EMC compliant



Sirocco II - Black

Part # TRA-7010CA-BBX

12/24 Volt Auto-sensing capability

Three Speeds

Four preset timer settings (3/6/9 or 12 hours)

Complete 360° directional airflow

Ultra quiet long-life motor with low power draw

Made in Canada / 2 Year Warranty

RMC & EMC compliant

Sirocco ELITE - White

Part # TRA-7012CA-WBX

4-year warranty

Greater than 30% increase in airflow on all speed settings

4 Speed with 11/24 Volt Auro-sensing capability labele

Complete 360° directional airflow

Ultra quiet long-life brushless motor with low power draw

RMC & EMC compliant



Part # TRA-7012CA-BBX

4-year warranty

Greater than 30% increase in airflow on all speed settings

merstin stamp; L2, 24 vita traeis ig ca

Four preset timer settings (3/6/9 or 12 hours)

Complete 360° directional airflow

Ultra quiet long-life brushless motor with low power draw

RMC & EMC compliant







Bora 748 - White

Part # TRA-748CA-WBX

12 volt

3-speed touch control

Long-life 5000+ motor

Fully guarded on front and back

Low power draw

Maximum airflow with minimum noise

Mounts sideways upright or downwards



Bora 748 - Black

Part # TRA-748CA-BBX

12 volt

3-speed touch control

Long-life 5000+ motor

Fully guarded on front and back

Low power draw

Maximum airflow with minimum noise

Mounts sideways upright or downwards



Maestro 7482 - White

Part # TRA-7482CA-BBX

12 volt

Variable fan speed for ideal sleeping environment

Up to 130 CFM cooling comfort

Dual LED area lighting and night vision red

Locate wired remote pendant control up to 6' from fan

Protective front/back grill

Low power draw



Maestro 7482 - Black

Part # TRA-7482CA-BBX

12 volt

Variable fan speed for ideal sleeping environment

Up to 130 CFM cooling comfort

Dual LED area lighting and night vision red

Locate wired remote pendant control up to 6' from fan

Protective front/back grill

Low power draw







Ultimate 747 - White

Part # TRA-747CA-WBX

12 volt with Lighter plug attachment

Two speeds

Two mounting options (permanent or removable suction cup)

Long life; low power drawing motor

Adjustable tilting head

Quiet dependable operation

Direct air in any direction



Ultimate 747 - Black

Part # TRA-747CA-BBX

12 volt with Lighter plug attachment

Two speeds

Two mounting options (permanent or removable suction cup)

Long life; low power drawing motor

Adjustable tilting head

Quiet dependable operation

Direct air in any direction



Ultimate 757 - White

Part # TRA-757CA-BBX

12 volt - Hardwire Version

Two speeds

Two mounting options (permanent or removable suction cup)

Long life; low power drawing motor

Adjustable tilting head

Quiet dependable operation

Direct air in any direction



Ultimate 757 - Black

Part # TRA-757CA-BBX

12 volt - Hardwire Version

Two speeds

Two mounting options (permanent or removable suction cup)

Long life; low power drawing motor

Adjustable tilting head

Quiet dependable operation

Direct air in any direction







Ultimate 747 & 757 Clamp Accessory

Part # TRA-747CL

Ultimate Clamp Accessory to suit Caframo Ultimate 747 & 757 fans Mounts to bench tops, tables, tent poles etc



Kona 817 - White

Part # TRA-817CA-WBX

12 volt

Supplied with light plug

Waterproof IP55 - Can be left in the rain or

withstand boat spray

Corrosion resistant

Fully guarded on front and back

Low power draw

3 Speed motor



Kona 817 - Black

Part # TRA-817CA-BBX

12 volt

Supplied with light plug

Waterproof IP55 - Can be left in the rain or withstand boat

spray

Corrosion resistant

Fully guarded on front and back

Low power draw

3 Speed motor













www.TRAAustralia.com.au

CARAVAN & RV STEPS


ALUMINIUM STEPS



Single Manual Step

Part # TRA-SM545

Drop Height to first tread - 150mm
Overall Drop Height - 185mm
Overall Height when closed - 147mm
Step Width - 545mm
Mounting Hole Centres - 528mm
200kg Load Rating
Weight - 5.5kg
Steel & Aluminium Construction
Illuminating step ends
Ribbed anti-slip tread



Single Manual LED Light Step

Part # TRA-SM545LED

Exactly the same specs as TRA-SM545 plus

Dual Blue 12 volt LED tread lights + single white


LED light underneath for ground visibility and safety



XL Single Manual Step - Black

Part # TRA-SMS1825

Extra deep platform 250mm
Drop Height to first tread - 180mm
Overall Drop Height - 215mm
Overall Height when closed - 170mm
Step Width — 545mm
Mounting Hole Centres - 528mm
250kg Load Rating
Weight - 6kg
Steel & Aluminium Construction
Illuminating step ends & ribbed anti-slip tread



XL Single Manual LED Light Step - Black

Part # TRA-SMS1825-LED

Exactly the same specs as TRA-SMS1825 plus
Dual Blue 12 volt LED tread lights + single white
LED light underneath for ground visibility and safety


ALUMINIUM STEPS



Double Manual Step

Part # VAN-STEPSDM545

Drop Height to first tread – 160mm
Drop Height to second tread – 290mm
Overall Drop Height – 320mm
Overall Height when closed – 260mm
Step Width – 545mm
Mounting Hole Centres – 528mm
200kg Load Rating
Weight – 8.5kg
Steel & Aluminium Construction
Illuminating step ends
Ribbed anti-slip tread



Double Manual LED Light Step

Part # TRA-DM545-LED

Drop Height to first tread – 160mm

Drop Height to second tread – 290mm

Overall Drop Height – 320mm

Overall Height when closed – 260mm

Step Width – 545mm

Mounting Hole Centres – 528mm


200kg Load Rating / Weight - 8.5kg

Steel & Aluminium Construction

Illuminating step ends & ribbed anti-slip tread

Dual Blue 12 volt LED tread lights + white LED light

underneath each tread for ground visibility and safety



CARAVAN & RV STEPS

STEEL STEPS



Single Manual Galvanised Step

Part # VAN-STP530G

Drop Height to first tread — 150mm

Overall Height when closed — 180mm

Tread Dimensions — 520mm x 180mm Deep

Overall Dimensions - 530mm x 290mm x 180mm H

Load Rating — 300kg

Steel Construction

Bolt or Weld on

Checker plate style anti-slip tread

Galvanised





Single Manual Black Step

Part # VAN-STP530B

Drop Height to first tread — 150mm

Overall Height when closed — 180mm

Tread Dimensions — 520mm x 180mm Deep

Overall Dimensions - 530mm x 290mm x 180mm H

Load Rating — 300kg

Steel Construction

Bolt or Weld on

Checker plate style anti-slip tread

Powder Coated Black

CARAVAN & RV STEPS

PORTABLE STEPS



Folding Step

Part # VAN-FS4830

Non-Slip grip tape top surface
Pin locking mechanism keeps legs safely in place
Rubber feet to protect annexe flooring
Size: 480mm x 300mm Top x 220mm High
200kg Weight Rating
Ideal single caravan step to make entry easier
Approx weight 3kg
Folded for storage dimensions 480 x 300 x 70mm
Aluminium & steel construction



Illuminating Folding Step

Part # VAN-FS4830L

Illuminating tread (6-8 Hours / requires sunlight to charge)
Non-Slip grip tape top surface
Pin locking mechanism keeps legs safely in place
Rubber feet to protect annexe flooring
Size: 480mm x 300mm Top x 220mm High
200kg Weight Rating / Weight 3kg
Folded for storage dimensions 480 x 300 x 70mm

www.TRAAustralia.com.au

PORTABLE STEPS





Part # TRA-FS4830L-BLACK

Illuminating tread (6-8 Hours / requires sunlight to charge)
Non-Slip grip tape top surface
Pin locking mechanism keeps legs safely in place
Rubber feet to protect annexe flooring
Size: 480mm x 300mm Top x 220mm High
200kg Weight Rating / Weight 3kg
Folded for storage dimensions 480 x 300 x 70mm



Illuminating Adjustable Step

Part # TRA-FS4830AH-L

Adjustable legs/height (190, 200, 215 & 230mm)
Illuminating tread (6-8 Hours / requires sunlight to charge)
Non-Slip grip tape top surface
Pin locking mechanism keeps legs safely in place
Rubber feet to protect annexe flooring
Size: 480mm x 300mm Top x 220mm High
200kg Weight Rating / Weight 3kg
Folded for storage dimensions 480 x 300 x 70mm

Black Illuminating Adjustable Step

Part # TRA-FS4830AH-BLACK

Adjustable legs/height (190, 200, 215 & 230mm)
Illuminating tread (6-8 Hours / requires sunlight to charge)
Non-Slip grip tape top surface
Pin locking mechanism keeps legs safely in place
Rubber feet to protect annexe flooring
Size: 480mm x 300mm Top x 220mm High
200kg Weight Rating / Weight 3kg

Folded for storage dimensions 480 x 300 x 70mm



XL Illuminating Folding Step

Part # TRA-FS6237L

Illuminating tread (6-8 Hours / requires sunlight to charge)
Non-Slip grip tape top surface
Pin locking mechanism keeps legs safely in place
Rubber feet to protect annexe flooring
Size: 620mm x 370mm Top x 230mm High
200kg Weight Rating / Weight 4.5kg
Folded for storage dimensions 620 x 370 x 70mm



PORTABLE STEPS



XL Adjustable Height Folding Step

Part # TRA-FS6237AH

Adjustable legs/height (190, 200, 215 & 230mm)
Non-Slip grip tape top surface
Pin locking mechanism keeps legs safely in place
Rubber feet to protect annexe flooring
Size: 620mm x 370mm Top x 230mm High
200kg Weight Rating / Weight 4.5kg
Folded for storage dimensions 620 x 370 x 70mm

Double Folding Step

Part # VAN-LD3623-2

Step heights: 235mm (Bottom) & 470mm (Top)

Step tread: 360mm x 230mm

Open dimensions: 570mm x 480mm x 470mm H

Closed dimensions (folded): 820mm x 480mm x 75mm

Rated to hold up to 200kg

Weight: 6kg

Strong aluminium frame with Anti slip tread



Step height: 235mm & amp; 455mm & 685mm (Top)

Step tread: 360mm x 230mm

Closed dimensions (folded): 1145mm x 545mm x 105mm

Rated to hold up to 200kg

Weight: 9.5kg

Strong aluminium frame

Anti slip tread

Folding utility railing



TRA Australia

PHONE (07) 2103 5805

EMAIL - NATHAN@TRAAUSTRALIA.COM.AU

CARAVAN ~ RV ~ LEISURE

COLLAPSIBLE BOX LADDERS



3 Step Ladder

Part # TRA-BL3S

3 Rungs
Black Carry Bag
Aluminium construction
Closed dimensions — 124cm x 13cm x 9cm
Open dimensions — 45cm x 103cm x 111cm H
Top rung - 86cm
150kg load rating
Weight 5kg



4 Step Ladder

Part # TRA-BL4S

4 Rungs
Black Carry Bag
Aluminium construction
Closed dimensions — 153cm x 13cm x 9cm
Open dimensions — 45cm x 118cm x 141cm H
Top rung - 114cm
150kg load rating
Weight 6kg



5 Step Ladder

Part # TRA-BL5S

5 Rungs
Black Carry Bag
Aluminium construction
Closed dimensions — 184cm x 13cm x 9cm
Open dimensions — 45cm x 133cm x 171cm H
Top rung - 141cm
150kg load rating
Weight 5kg

TELESCOPIC LADDERS



2.0m Telescopic Ladder

Part # TRA-TL2.0M

6 Rungs (30cm intervals)
Soft closing feature & Black Carry Bag
Aluminium construction
Extends to 200cm / Compacts to 70cm
Closed dimensions — 70cm x 49cm x 9cm
150kg load rating
Weight 6kg
Rubber ribbed feet & velcro storage straps



2.6m Telescopic Ladder

Part # TRA-TL2.6M

8 Rungs (30cm intervals)
Soft closing feature & Black Carry Bag
Aluminium construction
Extends to 260cm / Compacts to 77cm
Closed dimensions — 77cm x 49cm x 9cm
150kg load rating
Weight 8kg
Rubber ribbed feet & velcro storage straps



2.6m Black Telescopic Ladder

Part # TRA-TL2.6M-BLACK

8 Rungs (30cm intervals)
Soft closing feature & Black Carry Bag
Aluminium construction
Extends to 260cm / Compacts to 77cm
Closed dimensions — 77cm x 49cm x 9cm
150kg load rating
Weight 8kg
Rubber ribbed feet & velcro storage straps

TELESCOPIC LADDERS



3.2m Telescopic Ladder

Part # TRA-TL3.2M

10 Rungs (30cm intervals)
Soft closing feature & Black Carry Bag
Aluminium construction
Extends to 320cm / Compacts to 83cm
Closed dimensions — 83cm x 49cm x 9cm
150kg load rating
Weight 10kg
Rubber ribbed feet & velcro storage straps



3.2m Black Telescopic Ladder

Part # TRA-TL3.2M-BLACK

10 Rungs (30cm intervals)
Soft closing feature & Black Carry Bag
Aluminium construction
Extends to 320cm / Compacts to 83cm
Closed dimensions — 83cm x 49cm x 9cm
150kg load rating
Weight 10kg
Rubber ribbed feet & velcro storage straps



3.8m Telescopic Ladder

Part # TRA-TL3.8M

12 Rungs (30cm intervals)
Soft closing feature & Black Carry Bag
Aluminium construction
Extends to 380cm / Compacts to 89cm
Closed dimensions — 89cm x 49cm x 9cm
150kg load rating
Weight 12kg
Rubber ribbed feet & velcro storage straps

TELESCOPIC LADDERS



3.8m Black Telescopic Ladder

Part # TRA-TL3.8M-BLACK

12 Rungs (30cm intervals)
Soft closing feature & Black Carry Bag
Aluminium construction
Extends to 380cm / Compacts to 89cm
Closed dimensions — 89cm x 49cm x 9cm
150kg load rating
Weight 12kg
Rubber ribbed feet & velcro storage straps

RV HATCHES & SKYLIGHTS

ROOF HATCHES/VENTS



White Shower Roof Vent

Part # TRA-SRV14-WHITE

12 volt White lid

Cut out hole 355x355mm (14inch)
Suits roof thickness up to 55mm
Sits 8cm above roof line when lid is closed
Upper roof flange 419x419mm
Inner ceiling flange 405x405mm
Manual lift lid with push button switch
Built in fly/insect screen (not removeable)

Smoked Shower Roof Vent

Part # TRA-SRV14-SMOKED

12 volt

Smoked lid

Cut out hole 355x355mm (14inch)

Suits roof thickness up to 55mm

Sits 8cm above roof line when lid is closed

Upper roof flange 419x419mm

Inner ceiling flange 405x405mm

Manual lift lid with push button switch

Built in fly/insect screen (not removeable)

RV HATCHES & SKYLIGHTS

ROOF HATCHES/VENTS



White LED Shower Roof Hatch

Part # TRA-RVM280-WHITE

12 volt

White lid

Cut out hole 280x280mm

Suits roof thickness 25-60mm

Sits 95mm above roof line when lid is closed

Overall size 364x372mm

LED light surround on internal garnish

Manual lift lid with 1 speed reverse airflow

Built in fly/insect screen (not removeable)



Smoked LED Shower Roof Hatch

Part # TRA-RVM280-SM0KED

12 volt

Smoked lid

Cut out hole 280x280mm

Suits roof thickness 25-60mm

Sits 95mm above roof line when lid is closed

Overall size 364x372mm

LED light surround on internal garnish

Manual lift lid with 1 speed reverse airflow

Built in fly/insect screen (not removeable)



Manual Roof Hatch

Part # TRA-RVM5000

12 volt / 18w / 2amps on high speed

Smoked lid

Cut out hole 355x355mm (14inch)

Suits roof thickness up to 40-140mm

Sits 11cm above roof line when lid is closed

Manual lift lid

Reversible airflow

Built in fly/insect screen (removeable)

RV HATCHES & SKYLIGHTS

ROOF HATCHES/VENTS



Air/Rain Manual Roof Hatch

Part # TRA-RVM5000-AIR

12 volt / 18w / 2amps on high speed Smoked lid

Operates with the lid closed at 20% airflow
Cut out hole 355x355mm (14inch)
Suits roof thickness up to 40-140mm
Sits 14cm above roof line when lid is closed
Full Electric operation with remote
Rain sensor

Reversible airflow

Built in fly/insect screen (removeable)



Electric Rain Sensing Roof Hatch

Part # TRA-RVE6000

12 volt / 18w / 2amps on high speed Smoked lid

Cut out hole 355x355mm (14inch)
Suits roof thickness up to 40-140mm
Sits 11cm above roof line when lid is closed
Full Electric operation with remote

Rain sensor

Reversible airflow

Built in fly/insect screen (removeable)



Air/Rain Electric Rain Sensing Roof Hatch

Part # TRA-RVE6000-AIR

12 volt / 18w / 2amps on high speed Smoked lid

Operates with the lid closed at 20% airflow

Cut out hole 355x355mm (14inch)

Suits roof thickness up to 40-140mm

Sits 14cm above roof line when lid is closed

Full Electric operation with remote

Rain sensor

Reversible airflow

Built in fly/insect screen (removeable)

www.TRAAustralia.com.au

RV HATCHES & SKYLIGHTS







Roof Vent Skylight

Part # TRA-RVM-SKYLIGHT

Cut out hole 400x400mm
Overall size 460x460mm
Smoked PC lid with anti-uv
Suits roof thickness 25-55mm
Sits 95mm above roof line when lid is closed
Manual lift lid
Built in fly/insect screen (not removeable)

Large RV Skylight

Part # TRA-RSL500

Cut out hole 500x500mm
Overall size 574x574mm
Opens to two positions (35 & 70 degrees)
Double glazed smoked dome lid
Suits roof thickness up to 25-60mm
Sits 95cm above roof line when lid is closed
12 volt LED light surround
Built in fly/insect screen & block out blind

Extra Large RV Skylight

Part # TRA-RSL700

Cut out hole 700x500mm

Overall size 774x574mm

Opens to two positions (35 & 70 degrees)

Double glazed smoked dome lid

Suits roof thickness up to 25-60mm

Sits 95cm above roof line when lid is closed

12 volt LED light surround

Built in fly/insect screen & block out blind

*** Please note that both RSL skylights require a cut out with 70 degree radius corners and will not retro fit into a square cut out ***

EXTERNAL PICNIC TABLES

SURFACE MOUNT



650mm White External Table

Part # TRA-PT650W

Dual 12 volt LED lights with switch USB charging port Dual spring loaded locks (2 keys supplied) Stainless steel table board Surface mount 25kg weight rating 650x445x22mm / 5kgs

650mm Black External Table

Part # TRA-PT650B

Dual 12 volt LED lights with switch USB charging port Dual spring loaded locks (2 keys supplied) Stainless steel table board Surface mount 25kg weight rating 650x445x22mm / 5kgs



800mm White External Table

Part # TRA-PT800W

Dual 12 volt LED lights with switch
USB charging port
Dual spring loaded locks (2 keys supplied)
Stainless steel table board
Surface mount
25kg weight rating
800x445x22mm / 6kgs



800mm Black External Table

Part # TRA-PT800B

Dual 12 volt LED lights with switch USB charging port Dual spring loaded locks (2 keys supplied) Stainless steel table board Surface mount 25kg weight rating 800x445x22mm / 6kgs



LED AWNING LIGHTS

COOL DAYLIGHT

231mm White

Part # TRA-LED231W

12 Volt

500 lumen

4.5w

9 LEDS

lp67 Waterproof

231x30x19mm



231mm Black

Part # TRA-LED231B

12 Volt 500 lumen

4.5w

9 LEDS

lp67 Waterproof

231x30x19mm



480mm White

Part # TRA-LED480W

12 Volt

900 lumen

9w

18 LEDS

lp67 Waterproof

480x30x19mm



480mm Black

Part # TRA-LED480B

12 Volt

900 lumen


9w

18 LEDS

lp67 Waterproof

480x30x19mm





LED AWNING LIGHTS

DUAL LED LIGHTS - AMBER & WHITE

White Dual Led Awning Light - No Switch

Part # TRA-LEDAW287W

12-28 VOLT

White -12 LEDS = 1W

Amber - 12 LEDS = 0.5W

8W Total / 800 Lumens

ABS Housing with PC Lense

IP67 Waterproof

No Switch - Needs to be fitted to a 3 way switch

Black Dual Led Awning Light - No Switch

Part # TRA-LEDAW287B

12-28 VOLT

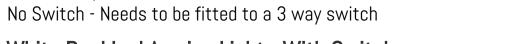
White -12 LEDS = 1W

Amber - 12 LEDS = 0.5W

8W Total / 800 Lumens

ABS Housing with PC Lense

IP67 Waterproof



White Dual Led Awning Light - With Switch

Part # TRA-LEDAW287W-SWITCH 12-28 VOLT

White -12 LEDS = 1W

Amber - 12 LEDS = 0.5W

8W Total / 800 Lumens

ABS Housing with PC Lense

IP67 Waterproof

Built in switch



Black Dual Led Awning Light - With Switch

Part # TRA-LEDAW287B-SWITCH

12-28 VOLT

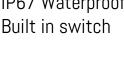
White -12 LEDS = 1W

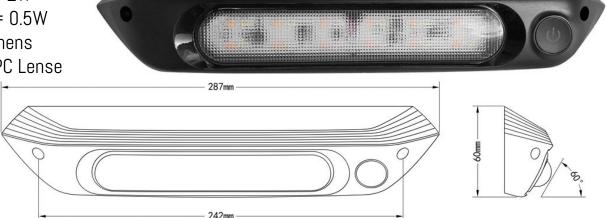
Amber - 12 LEDS = 0.5W

8W Total / 800 Lumens

ABS Housing with PC Lense

IP67 Waterproof





TV BRACKETS & MOUNTS

TV BRACKETS



Single Arm

Part # TRA-TVB01

Adjustable 1 arm wall mount bracket
255mm max arm extension
15kg load rating
Supplied with two mounting brackets
Integrated level indicators
Exclusive locking system to secure TV during transit
VESA 75x75 and 100x100mm compatible



Double Arm

Part # TRA-TVB02

Adjustable 2 arm wall mount bracket
400mm max arm extension
15kg load rating
Supplied with two mounting brackets
Integrated level indicators
Exclusive locking system to secure TV during transit
VESA 75x75 and 100x100mm compatible



Triple Arm

Part # TRA-TVB03

Adjustable 3 arm wall mount bracket 545mm max arm extension 15kg load rating Supplied with two mounting brackets Integrated level indicators Exclusive locking system to secure TV during transit VESA 75x75 and 100x100mm compatible



Roof Mount

Part # TRA-TVB-ROOF

Ceiling mount suitable for 17-40inch TVs
45 degree swivel
20kg load rating
Flexible sliding rails for adjusting screen height
Adjusts from 265mm-400mm
VESA 75x75, 100x100, 200x100, 200x200mm compatible

TV BRACKETS & MOUNTS

TV MOUNTS / ACCESSORIES



Wall Mount

Part # TRA-TVB-MOUNT

Wall mounting bracket only
Compatible with all TRA wall mount brackets
May be universal with other brands
Width at the top is 58mm
Width at the bottom is 48mm
Length of the slot is 125mm



TV Mount

Part # TRA-TVB-HEAD

TV mounting head only
Compatible with all TRA wall mount brackets
May be universal with other brands
VESA 75x75 and 100x100mm compatible
No hardware supplied (Head only)

VENTILATION FANS

HARD WIRED

80mm Brushless Cooling Fan

Part # VAN-VF80

Air volume 0.97 M3/min

90mm Brushless Cooling Fan

Part # VAN-VF90

Air volume 0.97 M3/min



SOLAR POWERED



2.5w Stainless Steel

Part # TRA-SV3-SS

Air volume 97 CFM

2.5w solar panel with tempered glass

Brushless DC motor, powerful + long lifespan

UV resistant ABS housing

Requires direct sunlight to operate - No switch or battery

Cut out size - 122mm / Overall size - 220mm

2 year warranty

ANNEX MATTING

600GSM HEAVY DUTY

Key Features

Made from PCV foam mesh
Breathable - Grass will not die off quickly
Ideal for campsites with grassed areas
Water & Dirt just falls/sweep through
Non-slip for added safety
UV Treated. Mould & Mildew Resistant
Environmentally friendly
Carry Bag included





3 Metre Annex Matting

Part # TRA-AM-3M-GREEN
Part # TRA-AM-3M-BLUE
Part # TRA-AM-3M-GREY

4 Metre Annex Matting

Part # TRA-AM-4M-GREEN Part # TRA-AM-4M-BLUE Part # TRA-AM-4M-GREY

5 Metre Annex Matting

Part # TRA-AM-5M-GREEN
Part # TRA-AM-5M-BLUE
Part # TRA-AM-5M-GREY

6 Metre Annex Matting

Part # TRA-AM-6M-GREEN
Part # TRA-AM-6M-BLUE
Part # TRA-AM-6M-GREY

7 Metre Annex Matting

Part # TRA-AM-7M-GREEN
Part # TRA-AM-7M-BLUE
Part # TRA-AM-7M-GREY

AWNING PRIVACY SCREENS

CARAVAN END WALL



Caravan End Wall

Part # TRA-PSE-CARAVAN

2.1m wide x 2.3/1.9m drop (Angle cut)
95% Shade rating / 200 GSM Material
Heavy duty D rings plus Eyelets on re-enforced tabs
6mm rope spline that will not kink over time
5 Velcro straps
Silver/Grey in colour
Hemmed edging all around
UV Protection + additional privacy
Includes carry bag, guy ropes & zinc plated steel pegs
3 year warranty



Pop Top End Wall

Part # TRA-PSE-POPTOP

2.1m wide x 1.9m drop (Square cut)
95% Shade rating / 200 GSM Material
Heavy duty D rings plus Eyelets on re-enforced tabs
5 Velcro straps
Silver/Grey in colour
Hemmed edging all around
UV Protection + additional privacy
Includes carry bag, guy ropes & zinc plated steel pegs
3 year warranty

AWNING PRIVACY SCREENS

LONG WALLS WITH 6MM SPLINE



2.8m Privacy Screen to suit 10ft awning

Part # TRA-PSC2800

2.8m wide x 1.8m Drop
95% Shade rating / 200 GSM Material
Heavy duty D rings & Eyelets
6mm rope spline that will not kink over time
Silver/Grey in colour
UV Protection + additional privacy
Includes carry bag, guy ropes & zinc plated steel pegs
3 year warranty

www.TRAAustralia.com.au

LONG WALLS WITH 6MM SPLINE





Part # TRA-PSC3110

3.11m wide x 1.8m Drop 95% Shade rating / 200 GSM Material Heavy duty D rings & Eyelets 6mm rope spline that will not kink over time Silver/Grey in colour UV Protection + additional privacy

Includes carry bag, guy ropes & zinc plated steel pegs 3 year warranty



3.35m Privacy Screen to suit 12ft awning

Part # TRA-PSC3350

95% Shade rating / 200 GSM Material Heavy duty D rings & Eyelets 6mm rope spline that will not kink over time Silver/Grey in colour UV Protection + additional privacy

Includes carry bag, guy ropes & zinc plated steel pegs 3 year warranty



3.66m Privacy Screen to suit 13ft awning

Part # TRA-PSC3660

95% Shade rating / 200 GSM Material Heavy duty D rings & Eyelets 6mm rope spline that will not kink over time Silver/Grey in colour UV Protection + additional privacy Includes carry bag, guy ropes & zinc plated steel pegs

3 year warranty



3.96m Privacy Screen to suit 14ft awning

Part # TRA-PSC3960

3 year warranty

3.96m wide x 1.8m Drop 95% Shade rating / 200 GSM Material Heavy duty D rings & Eyelets 6mm rope spline that will not kink over time Silver/Grey in colour UV Protection + additional privacy Includes carry bag, guy ropes & zinc plated steel pegs

LONG WALLS WITH 6MM SPLINE



4.27m Privacy Screen to suit 15ft awning

Part # TRA-PSC4270

4.27m wide x 1.8m Drop
95% Shade rating / 200 GSM Material
Heavy duty D rings & Eyelets
6mm rope spline that will not kink over time
Silver/Grey in colour
UV Protection + additional privacy
Includes carry bag, guy ropes & zinc plated steel pegs
3 year warranty



4.57m Privacy Screen to suit 16ft awning

Part # TRA-PSC4570

4.57m wide x 1.8m Drop
95% Shade rating / 200 GSM Material
Heavy duty D rings & Eyelets
6mm rope spline that will not kink over time
Silver/Grey in colour
UV Protection + additional privacy
Includes carry bag, guy ropes & zinc plated steel pegs
3 year warranty



4.87m Privacy Screen to suit 17ft awning

Part # TRA-PSC4870

4.87m wide x 1.8m Drop
95% Shade rating / 200 GSM Material
Heavy duty D rings & Eyelets
6mm rope spline that will not kink over time
Silver/Grey in colour
UV Protection + additional privacy
Includes carry bag, guy ropes & zinc plated steel pegs
3 year warranty



5.18m Privacy Screen to suit 18ft awning

Part # TRA-PSC5180

3 year warranty

5.18m wide x 1.8m Drop
95% Shade rating / 200 GSM Material
Heavy duty D rings & Eyelets
6mm rope spline that will not kink over time
Silver/Grey in colour
UV Protection + additional privacy
Includes carry bag, guy ropes & zinc plated steel pegs





548m Privacy Screen to suit 19ft awning

Part # TRA-PSC5480

548m wide x 1.8m Drop
95% Shade rating / 200 GSM Material
Heavy duty D rings & Eyelets
6mm rope spline that will not kink over time
Silver/Grey in colour
UV Protection + additional privacy
Includes carry hap guy ropes & zinc plated sto

Includes carry bag, guy ropes & zinc plated steel pegs 3 year warranty

5.8m Privacy Screen to suit 20ft awning

Part # TRA-PSC5800

5.8m wide x 1.8m Drop
95% Shade rating / 200 GSM Material
Heavy duty D rings & Eyelets
6mm rope spline that will not kink over time
Silver/Grey in colour
UV Protection + additional privacy
Includes carry bag, guy ropes & zinc plated steel pegs
3 year warranty

6.11m Privacy Screen to suit 21ft awning

Part # TRA-PSC6110

6.11m wide x 1.8m Drop
95% Shade rating / 200 GSM Material
Heavy duty D rings & Eyelets
6mm rope spline that will not kink over time
Silver/Grey in colour
UV Protection + additional privacy
Includes carry bag, guy ropes & zinc plated steel pegs
3 year warranty

AWNING PRIVACY SCREENS

LONG WALLS WITH 4MM SPLINE



2.85m Privacy Screen to suit 9.3ft awning

Part # TRA-PSF2850

Suitable for 3.0m Fiamma & Thule box awnings

2.85m wide x 1.8m Drop

95% Shade rating / 200 GSM Material

Heavy duty D rings & Eyelets

4mm rope spline that will not kink over time

UV Protection + additional privacy

Includes carry bag, guy ropes & zinc plated steel pegs

3 year warranty



3.35m Privacy Screen to suit 11ft awning Part # TRA-PSF3350

Suitable for 3.5m Fiamma & Thule box awnings

3.35m wide x 1.8m Drop

95% Shade rating / 200 GSM Material

Heavy duty D rings & Eyelets

4mm rope spline that will not kink over time

UV Protection + additional privacy

Includes carry bag, guy ropes & zinc plated steel pegs

3 year warranty



3.85m Privacy Screen to suit 11ft awning

Part # TRA-PSF3850

Suitable for 4.0m Fiamma & Thule box awnings

3.85m wide x 1.8m Drop

95% Shade rating / 200 GSM Material

Heavy duty D rings & Eyelets

4mm rope spline that will not kink over time

UV Protection + additional privacy

Includes carry bag, guy ropes & zinc plated steel pegs 3 year warranty



LONG WALL PRIVACY SCREENS BLACK SAME SPECS AS THE GREY

TRA-PSC2800-BLACK - 2.80m Privacy Screen to suit 10ft awning

TRA-PSC3110-BLACK - 3.11m Privacy Screen to suit 11ft awning

TRA-PSC3350-BLACK - 3.35m Privacy Screen to suit 12ft awning

TRA-PSC3660-BLACK - 3.66m Privacy Screen to suit 13ft awning

TRA-PSC3960-BLACK - 3.96m Privacy Screen to suit 14ft awning

TRA-PSC4270-BLACK - 4.27m Privacy Screen to suit 15ft awning

TRA-PSC4570-BLACK - 4.57m Privacy Screen to suit 16ft awning

TRA-PSC4870-BLACK - 4.87m Privacy Screen to suit 17ft awning

TRA-PSC5180-BLACK - 5.18m Privacy Screen to suit 18ft awning

TRA-PSC5480-BLACK - 548m Privacy Screen to suit 19ft awning

TRA-PSC5800-BLACK - 5.80m Privacy Screen to suit 20ft awning

TRA-PSC6110-BLACK - 6.11m Privacy Screen to suit 21ft awning




NEW WEBSITE COMING SOON

WWW.TRAAUSTRALIA.COM.AU

LEVELLING RAMPS

SINGLE & DUAL AXLE





5000kg weight rating per ramp

3 Levelling Heights - 4cm, 7cm & 10cm Made from UV-resistant polyethylene Double central support Ridged Surface for extra grip

Light weight 2kg per ramp

Max load per ramp - 5000kg

Carry bag available to carry 1 or 2 ramps

Ramps Dimensions

600mm (L) x 210mm (W) x 145mm (H) at the rear tip

Suitable for Caravans, Motorhomes, RVs & Camper Trailers

Ramp - Sold as singles

Part # TRA-LRB5820

Bag Only
Part # TRA-LRB5820-BAG





CHOCK WITH HANDLE

Made from UV-Resistant polyethylene Part # TRA-CHOCK

Chock Dimensions 170mm (L) x 70mm (W) x 100mm (H) Built in handle



STAINLESS STEEL GRAB HANDLES

POLISHED CHROME KNURLED / BLACK KNURLED





Part Number	POLISHED STAINLESS STEEL
VAN-GHK200-25	KNURLED GRIP / 200mm x 25mm Handle Thickness
VAN-GHK250-32	KNURLED GRIP / 250mm x 32mm Handle Thickness
VAN-GHK300-32	KNURLED GRIP / 300mm x 32mm Handle Thickness
VAN-GHK400-32	KNURLED GRIP / 400mm x 32mm Handle Thickness

Part Number	POWDER COATED BLACK
VAN-GHK250-32PCB	KNURLED GRIP / 250mm x 32mm Handle Thickness
VAN-GHK300-25PCB	KNURLED GRIP / 300mm x 25mm Handle Thickness
VAN-GHK300-32PCB	KNURLED GRIP / 300mm x 32mm Handle Thickness

LED GRAB HANDLE

BLACK WITH SWITCH

ZINC ALLOY - Not Plastic Part # TRA-GHB-LED-SW

12 Volt
BLUE bubble LED light
Handle Dimensions
Overall - 500mm
LED handle section - 275mm
Built in push button switch





ACCESSORIES & OTHER

CARAVAN & RV



Fridge Shade Screen with Sail Track

Part # TRA-FSS

90cm wide x 1.9m Drop 95% Shade rating / 200 GSM Material Eyelets & Elastic Loops included 6mm rope spline that will not kink over time UV Protection + Heat reduction Includes carry bag, guy ropes & zinc plated steel pegs 90cm mill finish aluminium sail track included





Portable Folding Rotary Clothes Line

Part # TRA-CL001

Collapsible, Rotary aluminium frame 4 arm design for additional hanging line Wide ground stand for added stability Total capacity - 25kgs Weight - 2.7kg Includes black carry bag and screw in pegs Size - 150cm x 150cm x 143cm High Package size - 80cm x 22cm x 16cm




Step corner to suit TRA Aluminium steps

Part # TRA-SM-CORNER Sold as singles



Part # TRA-SM-SPRING

Sold as a pair



TRA Australia





www.TRAaustralia.com.au